Peninsula Square, London, UK

# LIGHT ARCHITECTURE


8 Shepherdess Walk London, N1 7LB United Kingdom

T +44 (0)20 7067 4700

Co-lab Shibuya Cast 23–21, Shibuya 1-Chome Tokyo 150-0002 Japan

T+81 (0)3 3400 8855

info@smlightarchitecture.com press@smlightarchitecture.com



The lighting design provides a safe level of lighting for a range of activities without cluttering the space.

CLIENT
Meridian Delta

ARCHITECT LANDSCAPE ARCHITECT
Barr Gazetas Whitelaw Turkington

MASTERPLAN ARCHITECT RSHP

T MASTERPLAN ARCHITECT Foster + Partners


Lend Lease


PHOTOGRAPHER Colin Philip

PROJECT TEAM

Mark Major, Philip

Rose





Peninsula Square in London links the arrival area at North Greenwich tube station to the O2 entertainment centre, and acts as a gateway to the developing commercial and residential quarters of the Greenwich Peninsula.

We had already developed a sustainable lighting strategy for the wider area, so our lighting design was not only a response to the architectural and landscape designs, but rooted in a broader understanding of the client's long-term requirements for the site.

Our design provides a safe level of lighting for a range of activities without cluttering the space. Through the simple lighting of trees, benches and other landscape features, the square is kept calm and comfortable during normal use after dark.

The main landmark is a 45-metre tall, stainless steel sculpture, called the Peninsula Spire. This is dramatically uplit, with a spotlight on the finial to ensure that it continues to be highly visible from a distance as night falls.

For the street lighting around the site, we selected a unique, steel blue light. This adds to the tranquility of the surroundings, while creating a platform that heightens the experience of the feature lighting systems when in use.















